

Solid Linear Wood

HunterDouglas

CEILINGS

Innovative products make innovative projects.

Cover: Terminal Puerto BCN Barcalona, SpainArchitect: Grupo JGProduct: Linear open system 15 x 70 mmWood: European pine coloured

AUTHENTIC WOOD, MODERN DESIGN

Let your imagination run free to create the most remarkable, solid wood ceiling designs with Linear Wood system from Hunter Douglas. The system provides extensive design freedom for interior and exterior applications. Concave, convex and undulating sections can easily be formed, thanks to the specially engineered suspension system.

Hunter Douglas Linear Wood ceilings have inspired leading architects from all over Europe to create prestigious projects, such as airports, universities, hospitals, swimming pools and offices.



WOOD S	PECII	ES		6 -	7

SYSTEMS & DESIGN

PRODUCT AND SYSTEM SPECIFICATIONS 8 - 11

2 - 5

Flawless details Endless possibilities

SYSTEMS & DESIGN

Hunter Douglas Wood system consists of three basic designs: Linear open, Linear closed and Grid allowing for virtually limitless design options.

- Linear standard width, open or closed, interior or exterior system
- Linear variable width, interior or exterior system
- Grid, interior or exterior system
- Concave, convex or undulating forms
- Horizontal, vertical or inclined ceilings

Designs are available in a wide variety of different wood species. After the architect has formulated the design, Hunter Douglas can assist in bringing the vision to life with our technical support services.



 Above
 : Conservatorium Amsterdam, the Netherlands

 Architect:
 De Architecten Cie, Amsterdam

 Product
 : Linear open system 15 x 74 mm


 Wood
 : American Red Oak


 Below
 : Cultureel Centrum Alblasserdam, the Netherlands

 Architect:
 Abrahamse De Kock Architecten BNA Dordrecht

 Product
 : Grid system 6-40-15-35

 Wood
 : African Ayous





OPEN AND CLOSED LINEAR SYSTEM

The Hunter Douglas Linear solid wooden system is available in both open and closed formats that can be specified as either a fixed or demountable system, allowing easy access into the plenum.

The system's design ensures that the panels remain level and straight in all situations, including large, flat areas, externally and in swimming pool environments.

Right: Erasmus University, Rotterdam, The NetherlandsArchitect:1970 Elffers, van der Heyden en HoogeveenProduct: Linear open system 15 x 70 mmWood: American Red Oak



4





Left : Union Square, Aberdeen, UK Architect: BDP Product : Solid Linear system combined with Grid system Wood : Western Red Cedar

GRID SYSTEM

The Grid system consists of panels made of solid wooden slats connected to each other with an anodised black aluminium dowel or flexible dowel. Optionally also available in blank anodised aluminium or wooden dowel. Using a male/female dowel connection system ensures the seamless alignment of the panels. The demountable panels are fixed to a black metal grid with a dowel clip.



 Above
 : Wine Cellar, Barcelona, Spain

 Architect:
 Pilar Libano

 Product
 : Grid system

 Wood
 : Western Red Cedar

WOOD SPECIES

There is an extensive choice of wood species available, ranging from the deep warm colours including Western Red Cedar, Merbau or Mahogany to the light wood tones of Poplar, Maple or Ayous. Upon request, we can use almost every kind of wood your design requires. The wood can be finished in transparent lacquer or can be stained in any colour.



6

TOUCH OF NATURE

Each piece of wood has its own structure and characteristics and can behave differently. When selecting solid wood for a project you will find natural and authentic touches like growth patterns, notches and colour variations. These effects are typical characteristics of a solid wooden ceiling and result in a naturally beautiful and lively surface.

QUALITY

Hunter Douglas uses only the finest quality of wood in the Wood ceiling system. From raw timber to finished ceiling system, our production process is carried out with the latest computer controlled machinery and closest supervision to ensure a high quality product. Architects and contractors can count on our knowledge and expertise when choosing materials for their ceiling designs.



On request FSC wood can be applied if it is available in the preferred wood specie.



Product and system specifications

LINEAR SYSTEM

Linear Wood from Hunter Douglas is a suspended system consisting of solid wooden panels mounted on a metal suspension rail with clips. The Linear ceiling system consists of two basic designs: Linear open and Linear closed.

1. LINEAR OPEN

The Linear open system panels are supplied in following widths (in mm).

* Standard, other modules are available on request

STANDARD WIDTHS (MM):

Module	Panel width	Thickness	Joint width
75	63	15	12
82.5	63.5	15	19
85	70	15	15
89	70	15	19
101.6	82.6	15	19
105	92	15	13
111*	92	15	19
125	110	15	15
135*	116	15	19



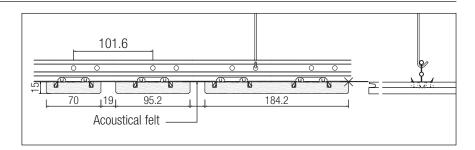


Ceiling application

Wall application

VARIABLE WIDTHS

It is possible to combine panels of different widths into the Linear open system.




2. LINEAR CLOSED


With the Linear closed system, the panels shiplap over each other to form a closed system.

STANDARD WIDTHS (MM):

Module	Panel width	Thickness	Joint width
89*	96	16	-
111	118	16	-

*Other sizes on request





Ceiling application


Ceiling with perimeter wood

8

Product and system specifications

3. LINEAR CURVED CEILING

The Linear closed and open system can easily be installed in concave, convex or undulating curved patterns. The rail is pre-curved in the factory to the specified radius.



Curved ceiling application

4. LINEAR CONSTRUCTION OF THE PANELS

The wooden panels are available in a variety of different widths and sections. The minimum width for the open system is 63 mm, for the closed system it is 96 mm. The maximum width for both systems is depending on wood specie. The thickness of the panels is minimum 15 mm. An acoustic felt strip can be fixed to the panels in the factory. A maximum of 50% of the ceiling surface

can be specified as demountable.

Longitudinal connection

The panels are joined, where necessary, using a tongue and groove connection across the width of the panel. This joint detail is reinforced with a steel fixation pin inserted into the back of the panel.

5. ACOUSTICS

Various acoustic effects can be achieved with the Linear Wood system, depending on the use of the space for which the ceiling is designed. An acoustical felt can be applied to the linear open system. This closes the open joint between the panels and improves acoustic sound absorption. When installed in an undulating or raked formation, the system achieves a higher level of acoustic absorption. Panels can also be supplied with a plywood infill for exterior installations or a higher level of acoustic reflection. The table indicates the acoustic test results of an open Linear Wood ceiling with acoustical felt covered with 20 mm thick, 90 kg/m³ acoustically absorbative material.

Frequency (Hz)	125	250	500	1,000	2,000	4,000
Absorption coefficient	0.57	0.83	0.76	0.65	0.47	0.33
NRC-value	0.70					

Values depend on surface, type of ceiling, plenum depth

Product and system specifications

GRID SYSTEM

The grid system consists of wooden slats connected to each other with an anodised black aluminium dowel or flexible dowel. Optionally also available in blank anodised aluminium or wooden dowel. The aluminium or wood are used in straight ceilings, the flexible ones for curved installations. Product parameters provide flexibility for the specifier to determine slat dimension and separation. The open Grid ceiling is very useful in areas that require a high degree of acoustic control.

1. CURVED AND OTHER VARIANTS

The slats can be installed horizontally, vertically or curved, due to the flexible dowel.


CONSTRUCTION

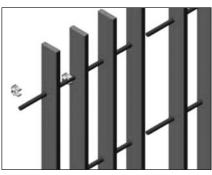
The dowel is pushed through the slats and fixed on the back. The width of the grid panels is dependent of the building design and layout. To ensure that the suspension remains unobtrusive, the rails, dowels and clips are painted black.

MEASUREMENT

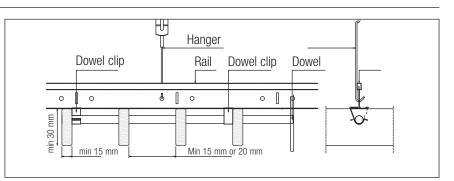
A grid panel has a maximum length of 3300 mm. The panel width is between 300 and 400 mm depending on the exact slat dimension and spacing. The minimum distance between the slats is 15 mm, with a maximum slat height of 35 mm. When the slat height is above 35 mm, the minimum measurement is 20 mm.

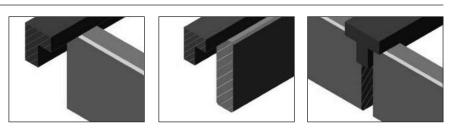
The distance between the dowels is 300 mm. The panels are connected to each other with a male/female dowel intersection which conceals the joint. A gap of 10 mm is formed between one panel and the adjacent panel.






Wall application









EXAMPLES OF PANEL TYPES

The maximum length of a panel is 3300 mm, depending on wood specie and design.

The diameter of the dowels is 12 mm. Optionally also available in 20 mm.

Panel	Lath	Joint	Slat	Slat	Panel
type		width	width	height	width
05-45-15-31	5	45	15*	31*	300
07-20-30-35	7	20	30	35	350
10-20-15-55	10	20*	15*	55	350
08-15-30-31	8	15*	30	31*	360

*These are the minimum sizes

<u>General</u>

EXTERIOR CEILING, SWIMMING POOL AND SPORT CEILING

Exterior ceilings, swimming pool and sport ceilings are non demountable in the linear system, but it is possible to provide access areas. Special lacquer protects the wood surface against extreme humidity. Linear Wood is also impact resistant and therefore very popular in sport centres.

SURFACE TREATMENT

Linear Wood can be finished with transparent lacquer or stained to practically any desired colour. The wooden panels can be completely varnished to protect from the influences of humidity and moisture. Standard panels can withstand a relative humidity of up to 70%.

OPTICAL CHARACTERISTICS

Wooden panels can change appearance when exposed to ultraviolet rays.

FIRE RETARDANT

Fire safety is an essential element of every wooden ceiling. The panels are treated with a vacuum pressure method to impregnate with a FR liquid. Linear Wood achieves the European CE Classification, SBI test, class B, s2, d0. The felt strip fulfils the highest fire retardant requirements for textiles, F1.

INSTALLATION

From the factory, the panels are supplied with a felt strip along one long edge and the rails are supplied with clips according to specified module. At the building site, the rails are fixed at the correct centres and suspended from the structural ceiling using galvanised angle. The wood panels are fixed to the clips on the rail using a clamping tool. The relative humidity should be no more than 65% and the building should be water tight. The panels can not be stored direct on the concrete floor.

MAINTENANCE, OPERATION

Maintenance: Clean with water with a mild synthetic cleaning agent Repairs: The removable sections allow access into the plenum for maintenance.

MATERIAL

Wooden panels	Any type of wood that is qualitatively suitable for a		
	Linear Wood ceiling		
Moisture content wood	8-12% upon delivery		
Suspension system	Steel, sendzimir galvanised		
Felt strips	Non-flammable. The acoustical felt strip is ventilating		
Clips	Spring steel with Geomet coating, fixed or detachable		
Clip rails	Sendzimir galvanised steel profile and supplied with notches		
	for the clips		

EXTERIOR USE



Exterior building applications need to contend with severe conditions like wind, rain, snow, dirt, vandalism and UV light. Our special wood treatment and our windproof systems ensure durability in applications like canopies, shopping centres and railway/underground stations.

HUNTER DOUGLAS ARCHITECTURAL PRODUCTS

In the last 50 years, we've been fortunate enough to help turn countless innovative sketches into innovative buildings.







Architects, designers, investors and contractors from around the world have taken advantage of Hunter Douglas' unmatched product development, service and support. Chances are, you've seen more of Hunter Douglas than you think.

With major operation centres in Europe, North America, Latin America, Asia and Australia, we've contributed to thousands of high-profile projects, from retail and commercial facilities to major transit centres and government buildings.

Not only are the world's architects and designers our partners, they're our inspiration. They continue to raise the bar for excellence. We create products that help bring their visions to life: Window Coverings, Ceilings, Sun Control Systems and Façades.



Promoting sustainable forest management www.pefc.org



Hunter Douglas products and solutions are designed to improve indoor environmental quality and conserve energy, supporting built environments that are comfortable, healthy, productive, and sustainable.



The Forest Stewardship Council is an international non-profit organization founded in 1993 to support environmentally appropriate, socially beneficial, and economically viable management of the world's forests.

ARCHITECTURAL SERVICES

We support our business partners with a wide range of technical consulting and support services for architects, developers and installers. We assist architects and developers with recommendations regarding materials, shapes and dimensions and colours and finishes. We also help creating design proposals, visualisations and mounting drawings. Our services to installers range from providing detailed installation drawings and instructions to training installers and advising on the building site.

HunterDouglas

CEILINGS



HUNTER DOUGLAS is a publicly traded company with activities in more than 100 countries with over 150 companies.

The origin of our company goes back to 1919, in Düsseldorf, Germany. Throughout our history, we have introduced innovations that have shaped the industry, from the invention of the continuous aluminium caster, to the creation of the first aluminium Venetian Blinds, to the development of the latest high-quality building products.

Today we employ more than 16,500 people in our companies with major operation centres in Europe, North America, Latin America, Asia and Australia.

Innovative Products Make Innovative Projects

® Registered trademark - a HunterDouglas[®] product Pats. & Pats. Pend. - Technical data subject to change without notice. © Copyright Hunter Douglas 2016. No rights can be derived from copy,

text pertaining to illustrations or samples. Subject to changes in materials, parts, compositions, designs, versions, colours etc., even without notice. MX600W00

Learn More

- Contact our Sales office
- www.hunterdouglascontract.com









Belgium Bulgaria Croatia / Slovenia Czechia Denmark France Germany Greece Hungary The Netherlands Norway Poland Portugal Romania Russia Serbia Slovakia Spain Sweden Switzerland Turkey United Kingdom Africa Middle East

Asia Australia Latin America North America

HUNTER DOUGLAS ARCHITECTURAL UK

8 Charter Gate, Clayfield Close Moulton Park, Northampton NN3 6QF United Kingdom Tel.: +44 (0)1604 648229 info@hunterdouglas.co.uk www.hunterdouglas.co.uk

HunterDouglas

WINDOW COVERINGS CEILINGS

LINGS SUN CONTROL

FAÇADES